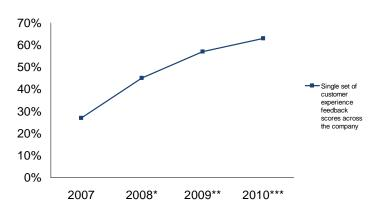




Customer experience measurement is on the rise



Base: 74 North American firms with \$500 million or more in revenues in 2006

- * Base: 287 North American firms with \$500 million or more in revenues in 2007
 ** Base: 90 North American firms with \$500 million or more in revenues in 2008
 *** Base: 141 North American firms with \$500 million or more in revenues in 2009


Source: Forrester's Q4 2006, Q4 2007, Q4 2008, and Q4 2009 Global Customer Experience Peer Research Panel Surveys

Agenda

What does it mean to "measure" customer experience?

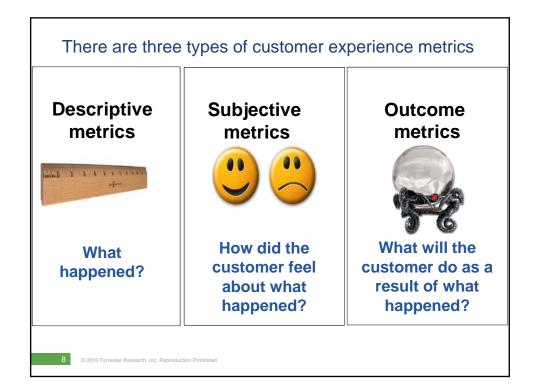
How do leading firms measure enterprise customer experience in practice?

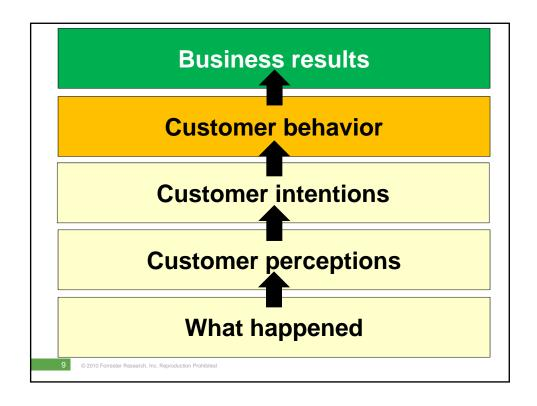
How can companies use customer experience metrics to drive business results?

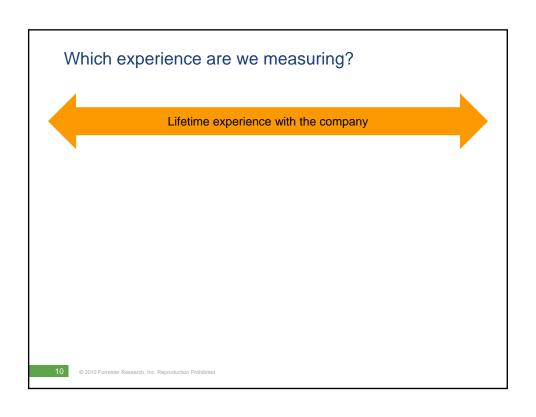


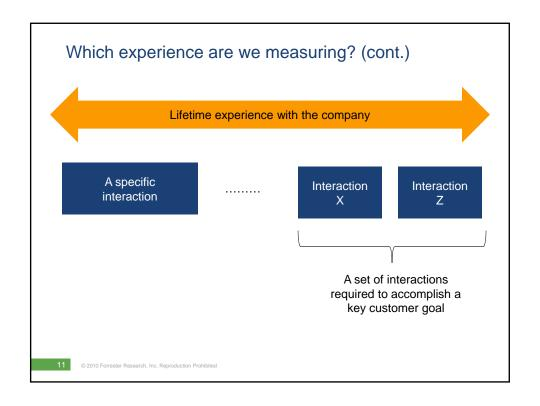


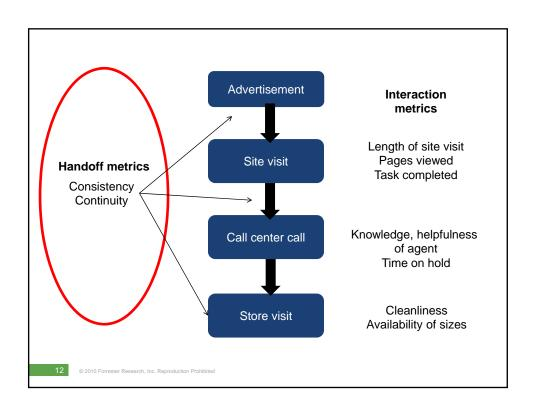












Measuring a multipart customer experience

- Which interactions make up the experience?
- What matters most about:
 - Each individual interaction?
 - The handoffs between interactions?
 - The overall experience?
- What business outcomes do we expect to improve by delivering a better customer experience?

13

© 2010 Forrester Research, Inc. Reproduction Prohibite

Agenda

What does it mean to "measure" customer experience?

How do leading firms measure enterprise customer experience in practice?

How can companies use customer experience metrics to drive business results?

14

There is no consensus on a single customer experience metric

Company	Key enterprise customer experience metrics
LEGO	Net Promoter Score
Southwest Airlines	Net Promoter Score
	Brand health survey
Royal Bank of Canada	Likelihood to recommend
	Likelihood to buy again
	Ease of doing business with the firm
Blue Cross and Blue Shield of Florida	Satisfaction with the plan overall
	Satisfaction with specific aspects of the plan
Telecom company	Call center calls
	Churn rates


15

© 2010 Forrester Research, Inc. Reproduction Prohibite

Most firms use surveys as the core data source

 One or two galvanizing metrics that everyone in the enterprise understands and buys into

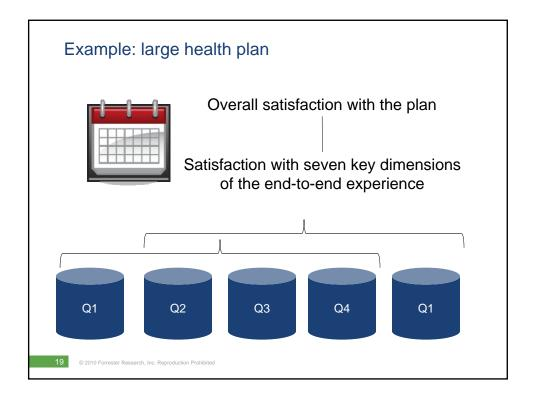
16



Most firms use surveys as the core data source

- One or two galvanizing metrics that everyone in the enterprise understands and buys into
- 2. A small set of lower-level metrics that capture key dimensions of the customer experience

18



Second-tier metrics: two approaches

Experience attributes

- Merchandise assortment
- Convenience of locations
- Speed of checkout
- Access to parking
- Return policies
- Friendliness of staff
- Cleanliness of stores

Second-tier metrics: two approaches (cont.)

Experience attributes

- Merchandise assortment
- Convenience of locations
- Speed of checkout
- Access to parking
- Return policies
- Friendliness of staff
- Cleanliness of stores

Moments of truth

- Booking
- Check-in
 - Online or at airport
- Gate/boarding
- In-flight
- Baggage claim
 - Lost baggage service
- Rewards redemption

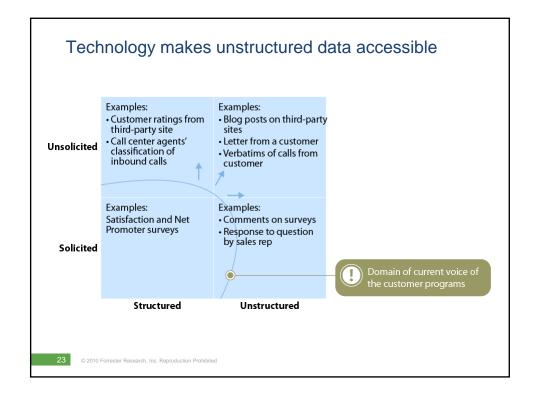
21

© 2010 Forrester Research, Inc. Reproduction Prohibite

Research identifies what to pay attention to

- Customer journey maps highlight the most critical moments of truth in the customer life cycle.
- Existing market research shows what matters to customers about different types of experiences and the process of working with multiple channels.
- Customer verbatim feedback reveals what people care about when they interact with your company.
 - Rants and raves

22



Most firms use surveys as the core data source

- One or two galvanizing metrics that everyone in the enterprise understands and buys into
- A small set of lower-level metrics that capture key dimensions of the customer experience
- 3. Segmentation that reveals deeper insight

24



Agenda

What does it mean to "measure" customer experience?

How do leading firms measure enterprise customer experience in practice?

How can companies use customer experience metrics to drive business results?

26

Metrics serve a variety of functions

- Research and planning:
 - Understand the correlation between customer experience quality and target business results.
 - Identify which experiences, or aspects of the experience, have the biggest influence on results.

27

© 2010 Forrester Research, Inc. Reproduction Prohibite

Metrics serve a variety of functions (cont.)

- Research and planning:
 - Understand the correlation between customer experience quality and target business results.
 - Identify which experiences, or aspects of the experience, have the biggest influence on results.
- Monitoring and management:
 - Track the actual impact of changes to the customer experience.
 - Benchmark and trend customer experience quality.

28



Focus on a critical few experiences at first

- Most common
- Most critical to the firm's top customers
- Most critical to the business

30

Track events that represent known failure

- What could happen that is definitely NOT a good experience?
 - Web site visits that include a 404 or 500 error
 - Dropped calls during a transfer attempt
 - Experiences that involve more than X handoffs
 - Failure to get back to a customer within Y days
 - Customers that wait on hold more than Z minutes

31

© 2010 Forrester Research, Inc. Reproduction Prohibite

Design dashboards people want to use

- Give each dashboard a clear audience and purpose.
 - Analyzing data versus telling a story
- Include internal benchmarks to support comparison and motivate friendly competition among peers.
- Test dashboard clarity and usability with employees.
- Conduct training sessions to help employees at all levels understand the data, how to interpret it, and how to use it to change the way they work.

32

Help employees see how the data can help them

Role	How the data can help
Front-line managers	 Identify local areas for improvement. Educate employees on what matters to customers. Motivate employees to be the best in the company. Track progress toward improvement goals.
Strategic planners and executives	 Identify systemic failures in current operations. Identify underserved customer segments. Build the business case for change. Prioritize enterprise resource investments. Prove that progress is being made.
Customer experience program managers	Track progress of customer experience initiatives.Reallocate resources based on changing needs.

33

2010 Forrester Research, Inc. Reproduction Prohibited

Recommendations

- Keep measurement frameworks simple.
- Collect data continuously to track trends and provide access to fresh, timely insights.
- Consider surveying other types of "customers" that play a role in delivery of the customer experience.
 - E.g., partners, service providers
- Layer in operational metrics where you can.
- Plan to evolve your measurement system over time. You will anyway!

34

Thank you

Harley Manning

+1 617.613.6079 hmanning@forrester.com www.forrester.com



Selected Forrester research

- June 21, 2010, "The Four Essentials Of Effective Web Site Intercept Surveys"
- January 22, 2010, "How Four Firms Measure Customer Experience Across The Enterprise"
- January 8, 2010, "Measuring Customer Experiences At LEGO"
- September 22, 2009, "Firms Struggle To Measure Customer Experience Across Channels"
- March 11, 2008, "Three Steps To Better Web Site Performance Metrics"

36 ©: